

Table of Contents

Pegasus Industries inc.

Pegasus Products	nidus
Front end loaders	1
Backhoes	2
Pallet forks	3
Grapple buckets	3
Spreaders	4
Box Blades	5
Rotary Mowers	6
Finishing Mowers	7
Rotary Tillers	8
Canopies	9
Boom poles	9
Post hole diggers	9
Cement mixers	10
Quick hitches	10
Disc harrows	11, 12
Landscape rakes	13
Scrape blades	13
Log splitters	14
Hay bale forks	15
Plows	15
Hay bale spears	15
Cultivators	16
Carryalls	16
Scoops	16
ZTR Sunshade	17
Wood chippers	18

pegasus industries inc. 17877 hwy 27 north Trion, GA 30753 Www.pegasus-industries.com 706-734-4212

Front end loaders



Complete loaders include: 2 bucket cylinders and 2 lift cylinders, hoses, parking stand, grill guard, bucket, mounting kit and joystick control valve. Loaders are packaged individually on wooden pallets. Quick attach buckets are Bobcat skid steer compatible.

Model #

Fits

Bucket

Loaders for Branson Tractors

LB10 10 series 62" quick attach LB20 20 series 62" quick attach LB30 30 series 72' quick attach

Options

Self leveling loader

Fender mount joystick w/cable

Loaders for Montana Tractors

LM19 5720C & 5740C 72" quick attach

LM18 4920 & 4940 72" quick attach

Loaders for FarmTrac Tractor

LF19 550DTC 72" quick attach

Loaders for Farm Pro & Jinma Tractors

LJ17 Farm Pro 2010/2510/3010 60" quick attach

Jinma 254/354







pegasus

Industries inc Www.pegasus- industries.com 706- 734- 4212 Page 1

3 Point Backhoes





	BH650	BH750
Maximum digging depth	73"	85"
Maximum digging depth - flat bottom	ո 63"	79"
Maximum digging height	98"	134"
Load over height	55"	69"
Transport height	68"	74"
Ground clearance	11"	11.5"
Boom pivot height	16.5"	19.8"
Straight wall digging depth	35"	45"
Loading reach	41"	47"
Bucket rotation 160	degrees	160 degrees
Swing arc 140	degrees	140 degrees

NARDI BACKHOES



NARDI BACKH	IOES	6 FT	7 FT	9 FT
Tractor Power	Нр	18-50	35-60	40-110
Weight w/ bucker	tLbs	719	1059	1432
Bucket Size	Inch	11	15	15
Depth of Excavat	ion Inch	70.5	87	107
Useful Height	Inch	65	71	100
Working Distanc	e Inch	98	119	126
Width In Transfe	r Inch	41	45	48
Height In Transfe	er Inch	62	67	69



Pegasus

Pallet Forks

Adjustable fork width.

Protective grille.

Model#	Length	Material A	oproximate Wt.
SF42	42"	Fabricated Tubing	125 lbs
SF42S	42"	Heat Treated Solid Ste	el 350 lbs
SF48S	48"	Heat Treated Solid Ste	el 365 lbs



BOBCAT style skid steer mounting brackets.



Grapple Buckets

P Overall Width: 60"

▶ Approximate Weight: 650 lbs

▶ Clamping Force: 3,000 lbs

▶ Grapple Height Open: 44"

▶ Grapple Height Closed: 29"

P Number of tines: 13

▶ Tine Spacing: 6 ¾"

▶ Tine diameter: ¾ X 2 ½"

⇒ 2 Hydraulic Cylinders 2" bore X 8" Stroke

Hoses included

Quick couplers not included



Pegasus

Industries inc. Www.pegasus-industries.com 706-734-4212

SPREADERS



Pegasus Premier products are the top quality available. You can still expect to pay less for Premier than other brands of the same quality.

Pegasus Premier

*Pegasus fertilizer spreaders offer top quality and low price - a great value!

*The poly hopper won't rust like metal hoppers so the machine lasts much longer.

*Available in 250 liter and 500 liter sizes.

*Category I 3 point hitch hook up.

*Includes PTO shaft.

The Pegasus Premier fertilizer spreader offers a heavy duty frame supporting a thick poly no-rust hopper. Bracing on the top of the hopper provides support for your seed or fertilizer bag while filling the spreader. Landscape professionals or farmers will appreciate the construction and features of this Premier product.





Pegasus



BOX BLADES

Compact Box Blade

The compact line is a new concept designed with the price conscious consumer in mind. The same features you need in a box scrape are available at a lower price. You can choose between 3 different ripper heights with the pull of a pin. Comes with standard replaceable weld-on blade.

- ⇒ Easy pin adjustment
- ⇒ Weld on blade

Model#	Width	Approx. Wt.
CBB400	4 Foot	170 lbs
CBB500	5 Foot	255 lbs

Box Blade

The Pegasus box blade stands out above its competition. Built with quality materials and expert workmanship, the box blade is engineered to give maximum scraping action with minimum side leakage. The rippers have three position holes at the top away from the points of stress. This makes them easier to change, less susceptible to jamming and much stronger than rippers with notches. Both the front and rear blades are 1/2" x 6" forged steel, reversible for double wear time.

- ⇒ Easy pin adjustment
- ⇒ Bolt on blade
- * * 4' has front bolt on blade only

BB480 4 Foot** 290 lbs
BB600 5 Foot 405 lbs
BB720 6 Foot 445 lbs
BB840 7 Foot 530 lbs





Pegasus

Rotary Mowers

- ⇒ All mowers come with 2 heat-treated, free swinging blades.
- ⇒ Blade carriers are made of 1/2" thick solid plate steel.
- ⇒ Round blade carrier has placing for up to 4 blades.
- ⇒ Oval blade carrier has placing for up to 2 blades.

All mowers come with 40 horsepower gearhox



Model#	Size	Wheel	Carrier	Deck	Approximate Wt.
	Size				
RM4	4′	Solid rubber	Oval	14 Gauge	305 lbs
RM4L	4′	Laminated	Oval	14 Gauge	310 lbs
RM5	5′	Solid rubber	Oval	12 Gauge	400 lbs
RM5L	5′	Laminated	Oval	12 Gauge	405 lbs
RM6	6′	Laminated	Oval	11 Gauge	490 lbs
HRM5	5′	Laminated	Round	8 Gauge	470 lbs
HRM6	6′	Laminated	Round	8 Gauge	560 lbs

Our Premium blade carriers have never dented or bent as with the thinner dished type blade carriers. It is the best design in the industry when it comes to reliable operation in the field. Should you accidentally hit something in the field you will have the 1/2" thick plate steel blade carrier to get you through with no damage to the cutter or it's components. Constructed of 1/2" plate steel with a splined hub. Hub is welded to top and bottom of carrier for strength and to protect your drive train from damage during field operation. Why settle for what others call the "stump jumper"? Get the one that really takes the toughest of your cutting needs without damage to the blade carrier or drive train.



Pegasus

Finishing Mowers



- · Rear discharge
- 2 belt design for less slippage and easy service
 - 4 adjustable wheels
 - Floating hitch to minimize scalping
 - * 3 cutting blades

FM600: 5 foot cutting width

FM720: 6 foot cutting width



Pegasus

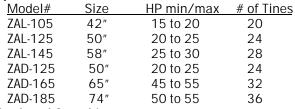
Industries inc. Www.pegasus-industries.com 706-734-4212



Rotary Tillers

Nardi Tillers

- ⇒ Category 1 hitch
- ⇒ Depth control by skids
- *Shear pin PTO and Chain driven:



*Slip Clutch and Gear driven:

Model#	Size	HP min/max	# of Tines
ZE/A-165	65"	40 to 65	32
ZE/A-185	74"	50 to 65	36
ZE/A-205	81"	60 to 65	40
Z6/D-210	83"	60 to 80	48
Z6/D-235	93"	65 to 80	54
ZRS-285	113"	130 to 180	66







Agric Tillers

- ⇒ Category 1 hitch
- ⇒ Depth control by skids
- *Shear pin PTO and Chain driven:

	Model#	Size	HP min/max	# of
<u>Tines</u>				
	ALJ - 40	41"	17 to 20	20
	ALJ - 45	47"	20 to 22	24



Pegasus

Industries inc. Www.pegasus-industries.com 706-734-4212

Canopies



Canopies

Made of polyethylene impregnated with UV protection to prevent fading. Mounts on all square and rectangular ROPS. 44" wide and 61" long. Mounted on 3" x 4" tubing for strength.

Colors: Red, White, Orange.

Boom Pole

Turn your tractor into a small crane. A boom helps load and unload heavy objects from trucks or trailers and pull posts. Lift capacity 800 lbs.







Model# **Description** Post hole digger unit w/6" Auger DIG2-6 Post hole digger unit w/9" Auger DIG2-9 Post hole digger unit w/12" Auger DIG2-12



Pegasus Industries inc. **Www.pegasus-industries.com** 706-734-4212 Page 9



Cement Mixer

Cement Mixer

Internal paddles for uniform mixing and clean dumping.

Hydraulic top link cylinder provides positive dump control. Roller chain drives mixing drum. Adjustable hitch for easy hook-up to most tractors. 17.5" drum opening, 11 gauge steel drum and 5 cu. Ft. capacity. *PTO included

Quick Hitch

Maximum 45 HP recommended. Heavy duty steel construction. 26 inch width, adjustable top link ball bracket. Includes 7/8" mounting pins and adaptor bushings, and 27 ½" at lift arm spacing.







PREMIER Quick Hitch

Pegasus Premier products are the top quality available. You can still expect to pay less for Premier than other brands of the same quality.


This quick hitch allows you to attach and release implements from the comfort of the tractor seat. Features spring loaded ergonomic handle with auto release system.



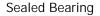
Pegasus

Disc Harrows

These disc harrows are adjustable single or double section disc harrows designed for 10 to 50 horsepower tractors. They are made to ensure dependable service and long life. The steel frame has three adjustment positions for each gang to allow you to vary the cutting angle. They are made on a steel frame and can be ordered with either greaseable iron bearings or sealed antifriction bearings.



Model#	# Disc	Disc Size	Bearing	Cutting Width	Approx. Wt.
DH816	8	16"	Iron	52"	250 lbs
DH1016	10	16"	Iron	62"	295 lbs
DH1216	12	16"	Iron	4 Foot	345 lbs
DH1218	12	18"	Iron	4 Foot	351 lbs
DH1616	16	16"	Iron	5 ½ Foot	437 lbs
DH1618	16	18"	Iron	5 ½ Foot	445 lbs
DH2018	20	18"	Iron	6 ½ Foot	560 lbs
DH2020	20	20"	Iron	6 ½ Foot	570 lbs
DH1216B	12	16"	Sealed	4 Foot	285 lbs
DH1218B	12	18"	Sealed	4 Foot	291 lbs
DH1616B	16	16"	Sealed	5 ½ Foot	377 lbs
DH1618B	16	18"	Sealed	5 ½ Foot	385 lbs
DH2018B	20	18"	Sealed	6 ½ Foot	565 lbs
DH2020B	20	20"	Sealed	6½ Foot	575 lbs





Iron Bearing







Pegasus Industries inc.

Www.pegasus-industries.com
706-734-4212
Page 11


Heavy Disc Harrows

Heavy Frame Construction

3" x 3" Harrow Arms

Sealed Bearings

1" Square Axles



Model#	# Disc	Disc Size S	Spacing	Cutting Width	Approx. Wt.
HH1620B-9	16	20"	9"	6 Foot	850 lbs
HH2020B	20	20"	7 ½ "	6 ½ Foot	850 lbs
HH2020B-9	20	20"	9"	7 Foot	870 lbs
HH2420B	24	20"	7 ½ "	8 Foot	885 lbs



Sealed Bearing



Pegasus



Landscape Rakes

Landscape Rakes

The rake tines are manufactured from high carbon steel, heat treated and tempered to give a strong positive rake action and long life. Multi tine locks hold rake tines solidly in place. Rotates 360 degrees for different angle positions.

Model# Width	Approx	<u>. Wt.</u>
LR-60	5 Foot	200 lbs
LR-72	6 Foot	220 lbs
LR-84	7 Foot	255 lbs

Tilt and Angle Blade

The SB-6 and SB-7 blades are excellent all around landscaping blades. They come standard with reversible bolt-on cutting edges. The 6 tilt positions makes them perfect for ditching and trenching. The 6 forward and 6 reverse angle positions can be used for forward scraping or backfilling.



Angles, Reverses, and Tilts

6 tilt positions

6 forward and 6 reverse angle positions

Model#	Width	Approx. Wt.	
SB6	6 Foot	290 lbs	
SB7	7 Foot	355 lbs	

Scrape Blades





Pegasus

LOG SPLITTERS

LSE22

- * 6.5 HP Engine
- * 22 Ton Capacity
- *26" log capacity
- *Splits horizontally or vertically
 - * Trailer ball hitch



LS322

- * 3 Point hitch hookup
 - *22 ton capacity
 - *26" log capacity
- *4" diameter cylinder





Pegasus



Hay Bale Fork

BF1 Hay Bale Fork

Our hay bale forks are made to move round hay bales with ease. The forks can be used for a variety of farming needs and have the standard category 1 hook up for 3 point hitch tractors. The forks are 54" in length.

Approximate weight 120 lbs.

Model# Description		Approximate Wt.		
1BP-12	12" One	Bottom Plow	150 lbs	
1BP-14	14" One	Bottom Plow	152 lbs	
1BP-16	16" One	Bottom Plow	154 lbs	

PLOWS





Bale Spear

Bale Spear

Features tapered forged spring steel spears designed for hard center bales allowing easy penetration and withdrawal. A special tapered socket provides support for spear. Load capacity 1000 lbs



Pegasus

Industries inc. Www.pegasus-industries.com 706-734-4212



Cultivator

Cultivator

A heavy-duty, one-row cultivator for any size job. Close-up mounted for better control. Heavily welded construction features reversible shovels and adjustable spacing from end to end.

Scoop

Width 24", reinforced tubular steel frame, carbon steel bucket has 9/32 cutting edge. Bucket balances on center-mount frame busing for easy dumping. Spring loaded latch locks, tips and resets from the tractor sea Constructed of $2\ 3/8$ " tube and $2\ 1/4$ " angle iron frame.







Carryall

An all-purpose tool, can be floored. A great help in moving heavy, bulky items with ease. 27" wide and 32" in length.

Load Capacity 500 lbs.

Carryall



Pegasus

"QUICK ATTACH SUNSHADE"



The "Quick Attach Sunshade" from HR Sales & Manufacturing is designed to attach onto and off of all zero turn mower rops within seconds. With a universal bracket system that installs out of the way, the operator can slide the sunshade on/off within seconds.

- · Rugged vinyl-coated material
- 3/8" round barstock frame
- · 32" x 27" shade coverage





Pegasus

WOOD CHIPPERS

MODEL WC-6

Dimensions (L x W x H): 63" x 40" x 55"

Weight: 816 pounds

Blade Turnning Radius; 12 inches Max Diameter for Wood: 6 inches

PTO Speed: 540 RPM

PTO Horsepower Required: 18 to 45







Pegasus